BXCE 45 x 45 mil

PRODUCT DATA SHEET DS-C10

The Bridgelux family of blue power die enables high performance and cost effective solutions to serve solid state lighting market. This next generation chip technology delivers improved efficiency and performance to enable increased light output for a variety of lighting, signaling and display applications.

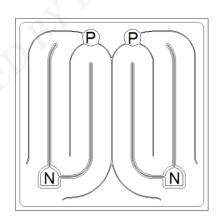
Features

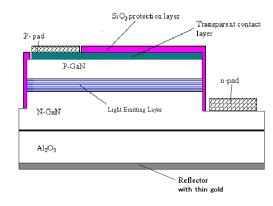
- High lumen output and efficiency
- Long operating life
- Increased current spreading traces for highly efficient and uniform illumination
- 100% Tested and sorted by wavelength, power and forward voltage
- Lambertian emission pattern
- Compatible with Solder paste, solder preform or silver epoxy die attach
- Delivered on medium tack blue tape (20cm±10mm ×20 cm±10mm)

Applications

- **General Illumination**
- Street Lights
- Portable Lighting
- **Architectural Lighting**
- **Directional Lighting**
- Wide Area Lighting
- **Display Backlighting**
- Digital Camera Flash
- **Automotive Lighting**
- White LEDs

LED Chip Diagram







BXCE 45 X 45 MIL

Product Nomenclature

BXCE 4545 XXX - YY - Z

Where:

BXCE: Designates product family

4545: Designates die size (45 mil x 45 mil)
XXX: Designates dominant wavelength bin
YY: Designates radiometric power bin
Z: Designates forward voltage bin

Part Numbering and Bin Definitions

Bridgelux LED chips are sorted into the brightness and dominant wavelength bins shown below at $I_f = 350$ mA. Each blue tape contains die from only one brightness bin and one wavelength bin.

Each blue tape contains chips with 0.2 V forward voltage bins: 3.0 - 3.2 V, 3.2 - 3.4 V and 3.4 - 3.6 V. The typical forward voltage is 3.3 V and the maximum forward voltage (V_f max) = 3.6 V.

Dominant	Power Bin F1	Power Bin F2	Power Bin G1
Wavelength	(340-360 mW)	(360 – 380 mW)	(380 – 400 mW)
447.5 to 450nm	BXCE4545447- F1-z	BXCE4545447- F2-z	BXCE4545447- G1-z
450 to 452.5nm	BXCE4545450- F1-z	BXCE4545450- F2-z	BXCE4545450- G1-z
452.5 to 455nm	BXCE4545452- F1-z	BXCE4545452- F2-z	BXCE4545452- G1-z
455 to 457.5nm	BXCE4545455- F1-z	BXCE4545455- F2-z	BXCE4545455- G1-z
457.5 to 460nm	BXCE4545457- F1-z	BXCE4545457- F2-z	BXCE4545457- G1-z
460 to 462.5nm	BXCE4545460- F1-z	BXCE4545460- F2-z	BXCE4545460- G1-z
462.5 to 465nm	BXCE4545462- F1-z	BXCE4545462- F2-z	BXCE4545462- G1-z

(Continued on page 3)

Dominant	Power Bin G2	Power Bin H1	
Wavelength	(400-420 mW)	(420 – 440 mW)	
447.5 to 450nm	BXCE4545447- G2-z	BXCE4545447- H1-z	
450 to 452.5nm	BXCE4545450- G2-z	BXCE4545450- H1-z	
452.5 to 455nm	BXCE4545452- G2-z	BXCE4545452- H1-z	
455 to 457.5nm	BXCE4545455- G2-z	BXCE4545455- H1-z	
457.5 to 460nm	BXCE4545457- G2-z	BXCE4545457- H1-z	
460 to 462.5nm	BXCE4545460- G2-z	BXCE4545460- H1-z	
462.5 to 465nm	BXCE4545462- G2-z	BXCE4545462- H1-z	

Note: z = "A" for Vf bin of 3.0-3.2V; z = "B" for Vf bin of 3.2-3.4V; z = "C" for Vf bin of 3.4-3.6V

BXCE 45 X 45 MIL

Mechanical Dimensions

Chip Size	1143 +30/-15 μm × 1143 +30/-15 μm (45 mil x 45 mil)	
Chip Thickness	150 ± 10 μm (5.9 mil)	
Au Pad Thickness	3.0 ± 0.3 μm	
Au Pad Diameter	P Pad (2X): 100 μm N Pad (2X): 105 μm	

Absolute Maximum Ratings

Parameter	Symbol	Maximum Rating	Condition	
DC Forward Current	I _f	700 mA ¹	T _j = 140°C	
Forward Voltage	V _f	3.6 V	I _f = 350 mA	
Junction Temperature	Tj	150°C		
Reverse Voltage	Vr	-5 V	T _a = 25°C	
Reverse Current	l _r	2.0 μΑ	V _r = -5 V	
Optical Power (minimum)	P ₀	340 mW	I _f = 350 mA	
Assembly Process Temperature	325°C for < 5 seconds			
Storage Conditions (chip on tape) ⁶	0°C to +40°C ambient, RH < 65%			

Notes:

- 1. Maximum drive current depends on junction temperature, die attach methods/materials, and lifetime requirements of the application.
- 2. Bridgelux LED chips are Class 1 ESD sensitive.
- 3. The typical spectra half-width of the BXCD4545 blue power die is < 25 nm.
- 4. Please consult the Bridgelux technical support team for information on how to optimize the light output of our chips in your package.
- Brightness values are measured in an integrating sphere using gold plated TO39 headers without encapsulation.
- 6. Tapes should be stored in a vertical orientation, not horizontally stacked. Stacking of tapes can place excessive pressure on the bond pads of the LED, resulting in reduced wire bonding strength.

Environmental Compliance

Bridgelux is committed to providing environmentally friendly products to the solid state lighting market. Bridgelux BXCE4545 blue power die are compliant to the European Union directives on the restriction of hazardous substances in electronic equipment, namely the RoHS directive. Bridgelux will not intentionally add the following restricted materials to BXCE4545 die products: lead, mercury, cadmium, hexavalent chromium, polybrominated biphenyls (PBB) or polybrominated diphenyl ethers (PBDE).

BXCE 45 x 45 mil

Performance vs. Current

The following curves represent typical performance of the BXCE4545 blue power die. Actual performance will vary slightly for different power and dominant wavelength bins.

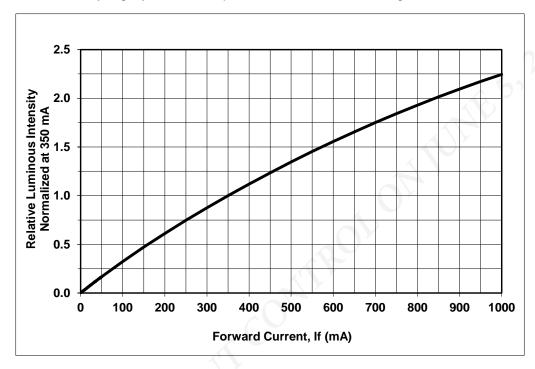


Figure 1: Relative Luminous Intensity vs. Forward Current (device tested on a probe station)

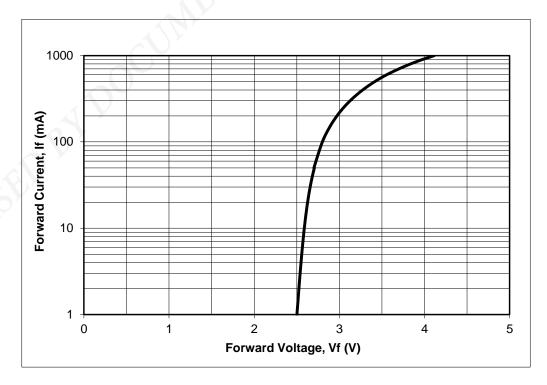


Figure 2: Forward Current vs. Forward Voltage (T_i = 25°C)

BXCE 45 x 45 mil

Performance vs. Junction Temperature

The following curves represent typical performance of the BXCE4545 blue power die. Actual performance will vary slightly for different power and dominant wavelength bins.

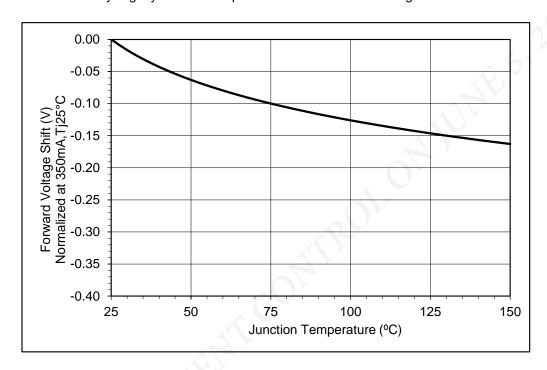


Figure 3: Forward Voltage vs. Junction Temperature

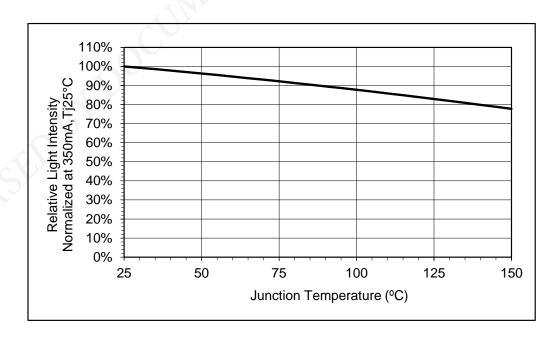


Figure 4: Relative Light Output vs. Junction Temperature

BXCE 45 x 45 mil

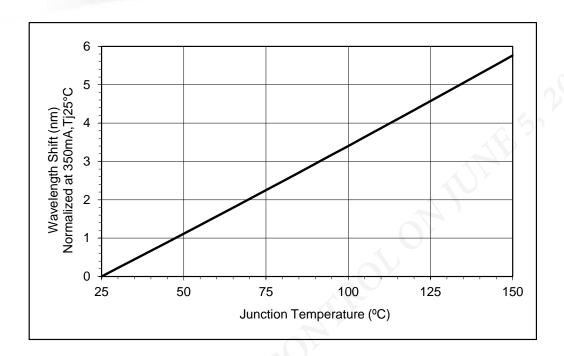


Figure 5: Wavelength Shift vs. Junction Temperature

Typical Radiation Pattern

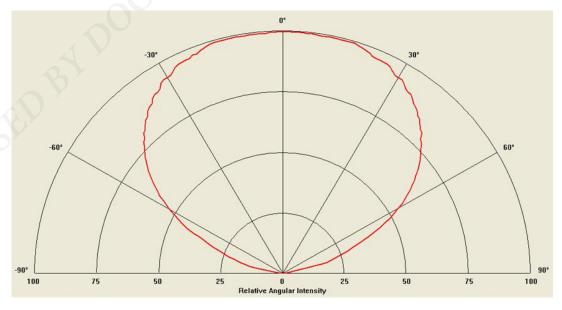


Figure 6: Typical Radiation Pattern (350 mA Operation)

BXCE 45 x 45 mil

Current Derating Curves

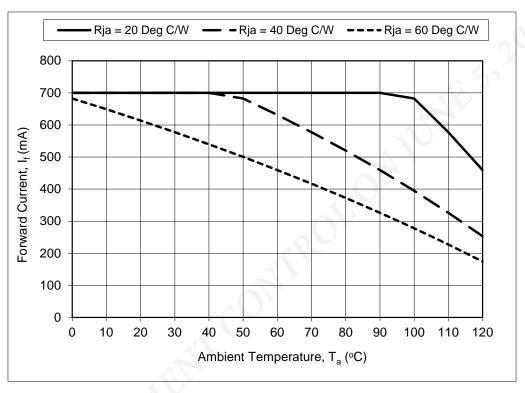


Figure 7: Current Derating Curve vs. Ambient Temperature (derating based on T_i max 150°C)

About Bridgelux

Bridgelux is a leading developer and manufacturer of technologies and solutions transforming the \$40 billion global lighting industry into a \$100 billion market opportunity. Based in Livermore, California, Bridgelux is a pioneer in solid-state lighting (SSL), expanding the market for light-emitting diode (LED) technologies by driving down the cost of LED lighting systems. Bridgelux's patented light source technology replaces traditional technologies (such as incandescent, halogen, fluorescent and high intensity discharge lighting) with integrated, solid-state lighting solutions that enable lamp and luminaire manufacturers to provide high performance and energy-efficient white light for the rapidly growing interior and exterior lighting markets, including street lights, commercial lighting and consumer applications. With more than 650 patent applications filed or granted worldwide, Bridgelux is the only vertically integrated LED manufacturer and developer of solid-state light sources that designs its solutions specifically for the lighting industry.

For more information about the company, please visit www.bridgelux.com

© 2013 Bridgelux, Inc. All rights reserved. Product specifications are subject to change without notice.

